



April 2019

# Use of Predictive Scenario Analytics to Support Economic Development

Glen Weisbrod Economic Development Research Group, Inc. www.edrgroup.com gweisbrod@edrgroup.com

#### **Site Selection Options...**



#### by the smell test?

or flying by the seat of your pants?



### **Future Risk?**

# COMPLACENCY in the face of economic change is the surest path to loss.



PROACTIVE planning and action enables new paths.



### **Site Location Involves Investment**

*Optimize future return, allow for uncertainty + disruptive possibilities* 

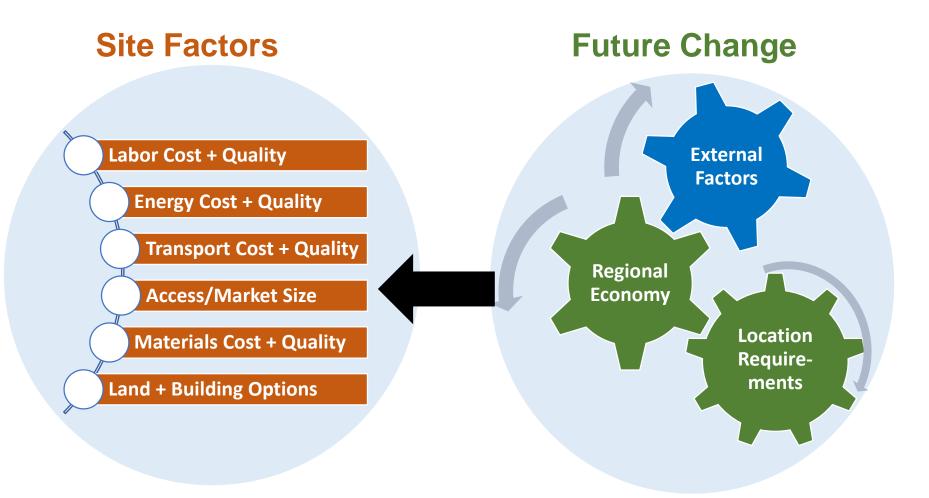
### **Missed Opportunity**

Stranded Investment

**Payoff from Investment** 



## **Planning Site Selection Decisions**





# **Types + Implications of External Factors**

#### **Organic Change from LR Trends:**

- Evolving Economic Growth/Pattern
- Evolving Technology Performance
- Evolving Population Growth/Pattern

#### Hard-to-Anticipate LR Change:

- Resources (energy price, availability)
- Economy (exchange rates, trade regs)
- Disruptive Events (weather, seismic)
- Technology Innovation

#### **Possible Futures**

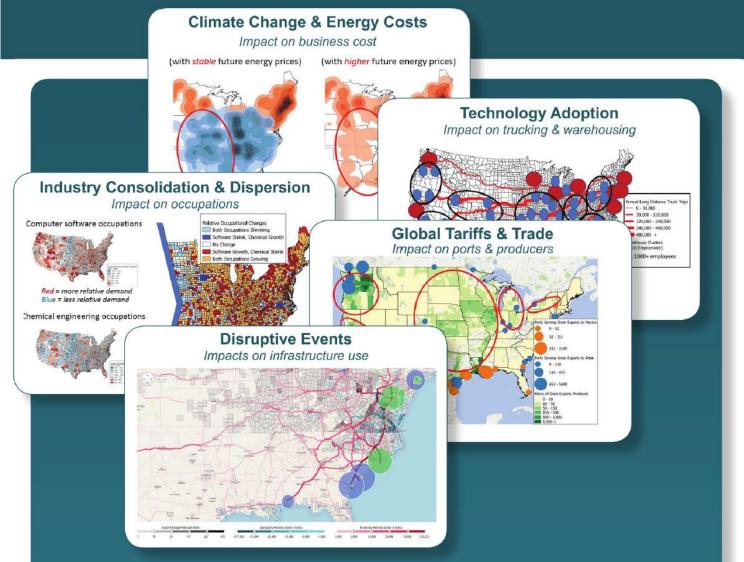
- $\Delta$  Future demand for workers, customer markets
- $\Delta$  Future supply for input materials, worker skills
- $\Delta$  Needs for investment in training + facilities

Predictive future analytics courtesy of **TREDPLAN** 



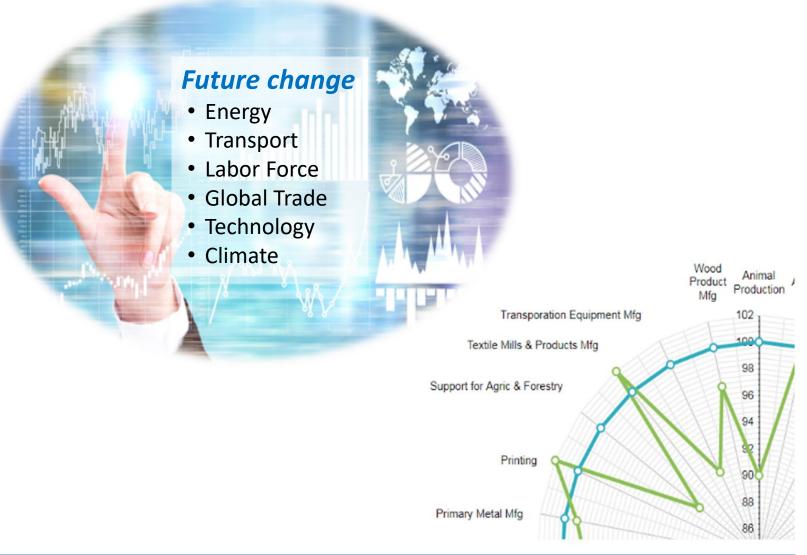


### **External Factors Causing Future Change**



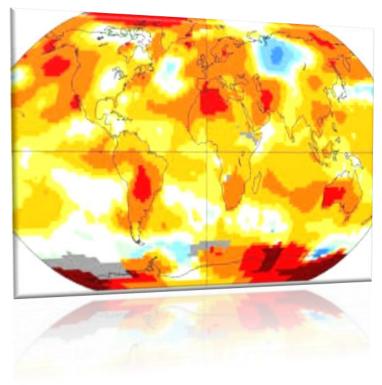


# **Predictive Analytics Identify Local Risk + Opportunity**





# **Example 1: Changing Weather Conditions**



#### Anticipated changes (trending)

- Less cold winters
   → reduction in \$ costs for heating
- Hotter summers
   → increase in \$ costs for cooling
- Greater frequency and \$ cost of flood & storm disruptions

#### Why it matters

Building operating cost/employee - **up** in some areas, **down** in others

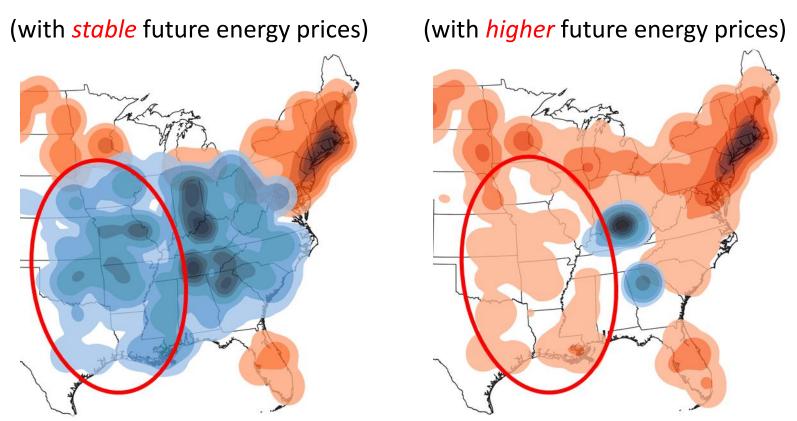
Highly affected industries: warehousing, chemicals, metals, electronics



# Shift Location Advantages with Changing Weather

Future Change in Energy cost per worker


*Red* = Higher \$ Cost *Blue* = Lower \$ Cost



Most affected industries: Warehousing, chemicals, metals, electronics



# **Example 2: Autonomous Vehicle Technology**



#### Anticipated changes (disruptive)

- Driverless trucks eliminate
  - $\rightarrow$  driver cost
  - $\rightarrow$  driver/operator time limits
  - $\rightarrow$  driver breaks
- Connected 3-truck platoons enable
   → operating cost savings
  - $\rightarrow$  safety + emissions improvement

#### Why it matters

Supply chains: "Same-day" deliveries with longer distance + lower cost

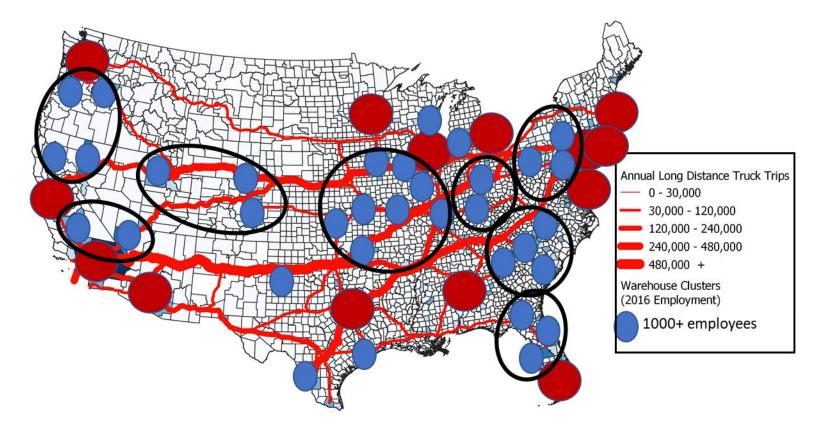
Shift locations for warehouses + truck facilities



# ift Location Advantages with Longer Distance Deliver

#### Warehousing Centers along long distance truck routes

**Red** = Largest Metro Areas **Blue** = Regional Distribution Centers



Most affected industries: electronics, pharmaceuticals, instruments, machinery



TREDPLAN

# **Example 3: Changing Occupational Growth**



#### Anticipated changes (evolving)

- Consolidation of Pharma + Chemical industries
- Dispersion of Software and Electronic industries
- Emerging shifts in job training needs

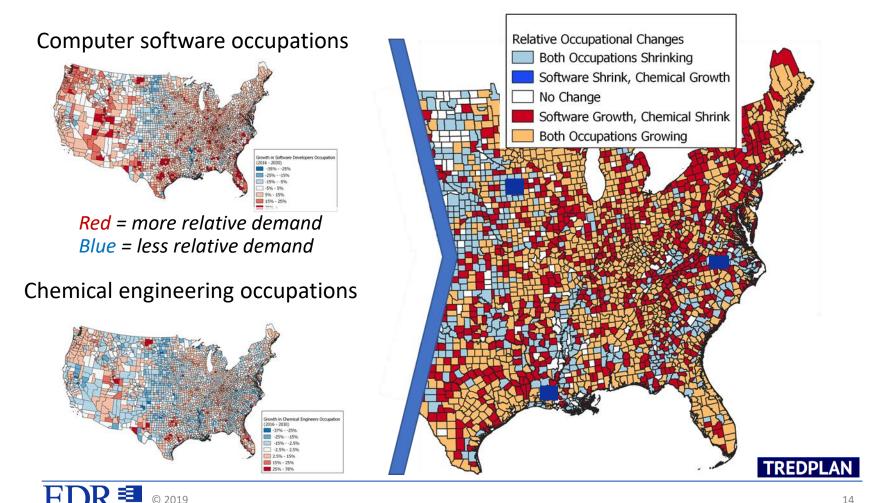
#### Why it matters

Job training needs - anticipate spatial shifts, not just industry trends



# **Shift Occupational Demand + Skill Training Needs**

#### **Expected Change in Occupational Demand**



# **Example 4: Changing Trade Tariffs**



#### Why it matters

Vulnerability - location clusters with high export or import dependence

Need - alternative export customers or alternative domestic suppliers

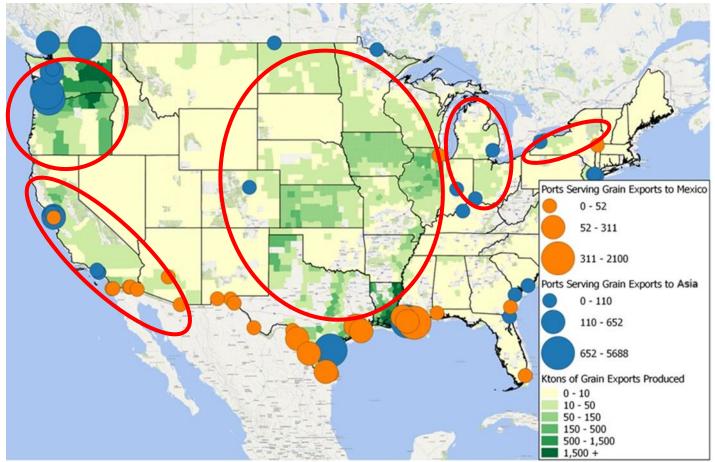


#### Possible changes (range)

- Hard-to-anticipate duration + levels
- Places: Asia? Mexico? Europe?
- Commodities + goods: grains? Metals? manufactured products?
- Self-applied on US imports, or applied by others on US exports

# ift Location Vulnerability to New Export Tariffs

#### Shift between exports to Mexico and exports to China



Most affected industries: grains, metals, manufactured products



TREDPLAN

## **Many Further Examples**



#### **Other changes**

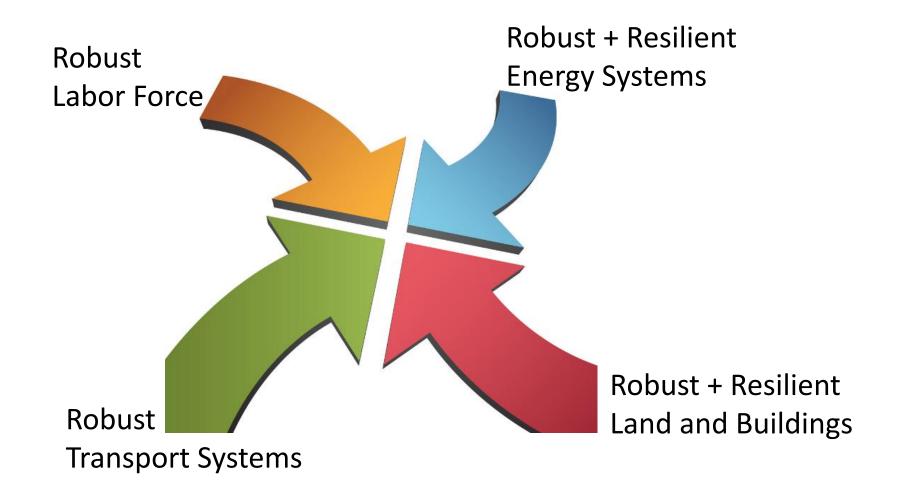
- 3-D Printing (disruptive)
- 5G Internet-of-Things (disruptive)
- Automation (trending)
- Non-carbon fuels (evolving)
- Renewable power + storage (evolving)
- Geopolitics (evolving)

#### Why they matter

Energy, transportation and supply chain location requirements Labor force, land and building requirements



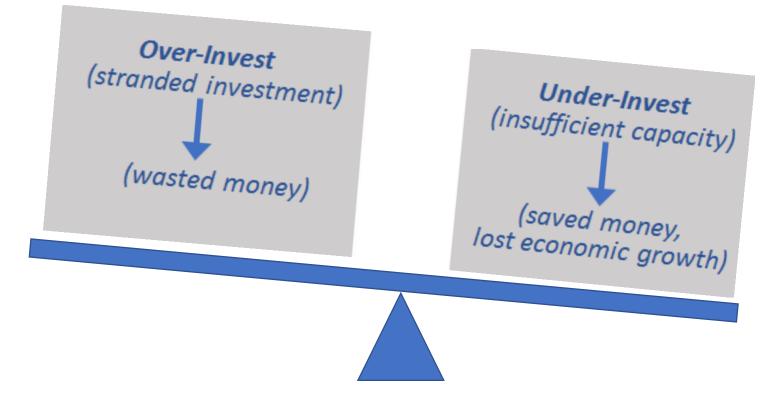
### **View 1: Space-Time Factors Create Opportunity**





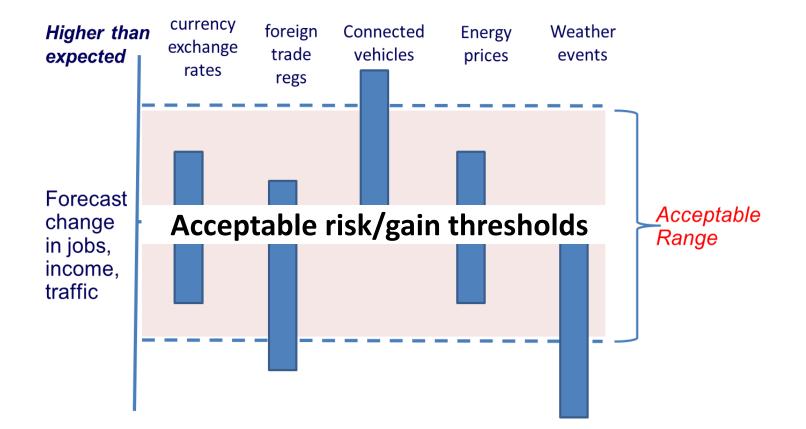
### View 2: Space-Time Factors Generate Tradeoffs

Miss-investment consequences are NOT symmetrical



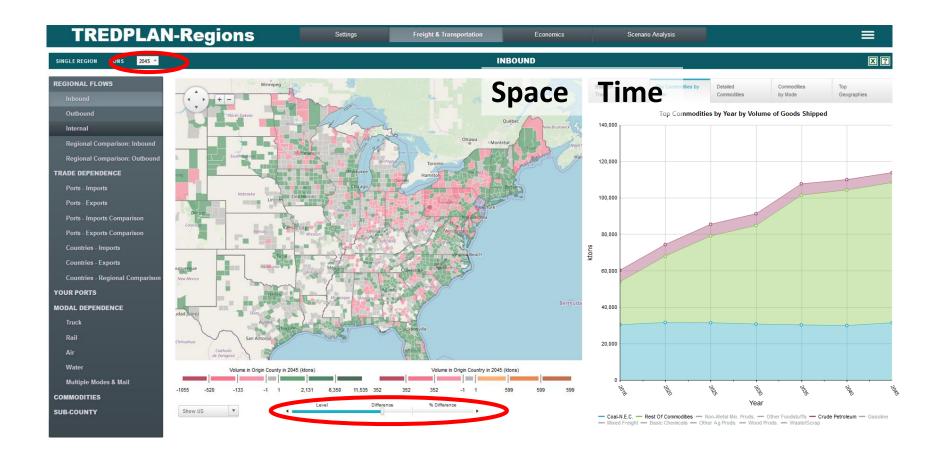


### "Acceptable Range" of Uncertainty



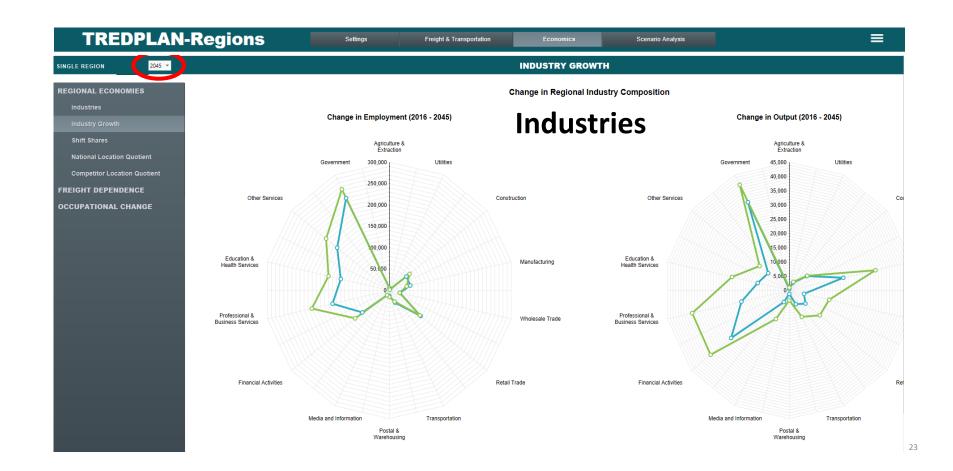


### **Predictive Analytics: Compare Across Futures**





### **Predictive Analytics: Compare Across Futures**





### **Anticipating the Future**



- Every industry + every area can gain or lose
  - opportunity for advantage (hedge bets, target investment)
- The pace of change is accelerating for economic developers
- **Predictive analytics + risk portfolio concepts** *can inform decisions*





### Glen Weisbrod gweisbrod@edrgroup.com

### Economic Development Research Group <u>www.edrgroup.com</u>

### TREDPLAN Predictive Analytics <u>www.tredis.com/products/tredplan</u>

